# **ELXN400 LED Series**

Low energy and low maintenance for moderate budget application



# Housing

- UV stabilized thermoplastic body
- Fully adjustable Cluster™ LED glare-free heads
- 6 inch EXIT lettering legend, available in red or green
- Field selectable chevrons

#### Mounting

- Surface mount
- Canopy included for ceiling mount applications
- Universal J-box mounting finishes

#### Type of battery

• 3.6V nickel-cadmium battery

# Lamp head source

• White LED 3.6V-1.8W each

#### Electronics

- Optional Advanced Diagnostics
- 120/277 60Hz

#### Approvals

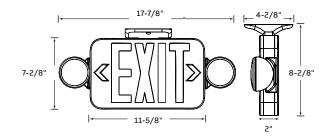
- UL 924 listed
- Damp location 50°F to 104°F (10°C to 40°F)
- UL 94, 5VA flame rated

#### Warranty (subject to proper installation and maintenance)

• Unit has a three-year warranty Detailed warranty terms located on page 178 or online at: www.emergi-lite.com/usa/files/EL\_Warranty.pdf

#### Dimensions

Dimensions are approximate and subject to change.



DISTRIBUTOR SELECT

#### Photometric performance

Spacing center-to-center (feet)				
7' mounting height	15' mounting height			
15'	4'			
Photometric spacing for 1FC average	Center-to-center spacing Mounting height			



## Power consumption

	Current (A) / Power (W)	
Model	120/277VAC, 60Hz	
ELXN400R-2LED	0.044/0.017A	
ELXN400G-2LED	0.032/0.015A	
ELXN400R-2LEDR	0.037/4.06A	
ELXN400G-2LEDR	0.036/3.8A	
ELXN400R_2LEDR-AD	0.038/0.017A	
ELXN400G_2LEDR-AD	0.038/0.017A	

Accessories (order as a separate item)

Description	Suffix
Wire guard	WG10-E
Battery	850.0110-E

#### How to order

Series	Legend color	Lamp	Options	Color
ELXN400= ELX	<b>R</b> = Red exit	-2LED= Round LED array	Blank= No option	Blank= White
Combo Series	<b>G</b> = Green exit		<ul> <li>R= 3.6W remote capacity to power one double head remote<sup>1</sup></li> <li>R-AD= 3.6W remote capacity to power one double head dedicated remote with</li> </ul>	<b>B</b> = Black
Example: ELXN40	DOR-2LED		Advanced-Diagnostics <sup>1</sup>	

<sup>1</sup>Remote capacity can only be used to power the EF43D or EF44D remote fixtures or to extend the battery units emergency run time beyond the standard 90 minutes.

# EF43D & EF44D Series

Low energy and low maintenance for moderate budget application



# The Cluster™ LED EF43D-LED or EF44D-LEDWP

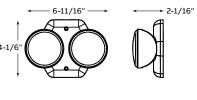
The Cluster<sup>™</sup> LED EF43D-LED or EF44D-LEDWP Remote head can ONLY be powered from the ELXN400 LED series combo or EL-2LED battery units of the same family. Used for internal or external applications, the indoor remote head draws 3.6V-3.6W and Weather-Proof head draws 3.6V-3.8W.

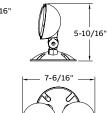
# Photometric performance

Spacing center-to-center (fe	eet)
7' mounting height	15' mounting height
15'	4'
Photometric spacing	Center-to-center spacing Mounting height 6ft

### Dimensions

Dimensions are approximate and subject to change.





#### How to order

Series	# of lamps	Lamp	Option
EF43= Indoor series	<b>D</b> = 2	-LED= round	Blank= Indoor
EF44= Outdoor		LED	remote
weather-proof series		array	WP= Outdoor weather
50105	-		proof remote
Example: EF43D-LED			proorremote