# **ELXN400 LED Series**

Low energy and low maintenance for moderate budget application





- UV stabilized thermoplastic body
- Fully adjustable Cluster™ LED glare-free heads
- 6 inch EXIT lettering legend, available in red or green
- · Field selectable chevrons

#### Mounting

- Surface mount
- Canopy included for ceiling mount applications
- Universal J-box mounting finishes

## Type of battery

• 3.6V nickel-cadmium battery

# Lamp head source

• White LED 3.6V-1.8W each



#### **Electronics**

- Optional Advanced Diagnostics
- 120/277 60Hz

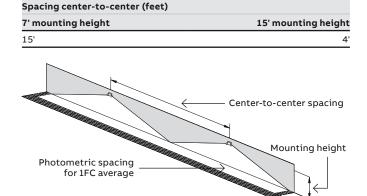
## **Approvals**

- UL 924 listed
- Damp location 50°F to 104°F (10°C to 40°F)
- UL 94, 5VA flame rated

## **Warranty** (subject to proper installation and maintenance)

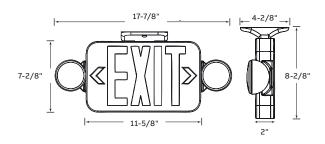
Unit has a three-year warranty
 Detailed warranty terms located on page 178 or online at:
 www.emergi-lite.com/usa/files/EL\_Warranty.pdf

## Photometric performance



#### **Dimensions**

Dimensions are approximate and subject to change.



## Accessories (order as a separate item)

Description	Suffix
Wire guard	WG10-E
Battery	850.0107-E

ELXN400 LED SERIES

## **Power consumption**

	Current (A) / Power (W) 120/277VAC, 60Hz	
Model		
ELXN400R-2LED	0.044/0.017A	
ELXN400G-2LED	0.032/0.015A	
ELXN400R-2LEDR	0.037/4.06A	
ELXN400G-2LEDR	0.036/3.8A	
ELXN400R_2LEDR-AD	0.038/0.017A	
ELXN400G_2LEDR-AD	0.038/0.017A	

#### How to order

Series	Legend color	Lamp	Options	Color
ELXN400= ELX Combo Series	R= Red exit G= Green exit  OOR-2LED	-2LED= Round LED array	Blank= No option R= 3.6W remote capacity to power one double head remote <sup>1</sup> R-AD= 3.6W remote capacity to power one double head dedicated remote with Advanced-Diagnostics <sup>1</sup>	Blank= White B= Black

<sup>&</sup>lt;sup>1</sup>Remote capacity can only be used to power the EF43D or EF44D remote fixtures or to extend the battery units emergency run time beyond the standard 90 minutes.

# **EF43D & EF44D Series**

Low energy and low maintenance for moderate budget application



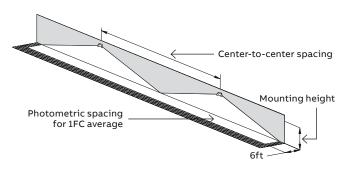
## The Cluster™ LED EF43D-LED or EF44D-LEDWP

The Cluster™ LED EF43D-LED or EF44D-LEDWP Remote head can ONLY be powered from the ELXN400 LED series combo or EL-2LED battery units of the same family. Used for internal or external applications, the indoor remote head draws 3.6V-3.6W and Weather-Proof head draws 3.6V-3.8W.



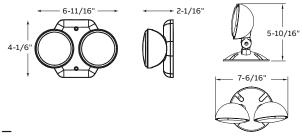
## Photometric performance

Spacing center-to-center (feet)		
7' mounting height	15' mounting height	
15'	4'	



# **Dimensions**

 $\label{lem:decomposition} \mbox{Dimensions are approximate and subject to change.}$ 



#### How to order

Series	# of lamps	Lamp	Option
EF43= Indoor series	<b>D</b> = 2	-LED= round	Blank= Indoor
EF44= Outdoor		LED	remote
weather-proof		array	WP= Outdoor
series			weather
	1		proof remote
Example: EF43D-LED			